

Granule Maxi®

Granule Maxi[®] incorporates the innovative Granule Technology[®] and eliminates the need to pre-wash.

Granule Maxi[®] is a front loaded No Pre-Washing™ pot washer that suits medium to large-sized kitchens. The handling of pots is extremely important to the workflow and Granule Maxi is the high-capacity machine that makes sure that pots are quickly ready to use again. To maximise this benefit, Granule Maxi can be customised by using the right combination of accessories. Use Granule Maxi as a stand-alone solution or as a system with mobile multi-cassettes and trolleys.



Less chemicals

Saves on average 2.4 litres per day, adding up to 700 litres per



Cleans your pots and pans in 2 min. 40 sec* without pre-washing.



Future proof

Granule Maxi is Industry 4.0 ready, meaning it will be compatible with future features and functions.



Saves on average 1,700 litres per day, adding up to 500,000 litres per year.



Less energy

Saves on average 65 kWh per day, adding up to 19,000 kWh per year. Add EcoExchanger® to save even more.



Food safety

8 GN1/1 or 4 GN2/1 per cycle - up to 176 GN1/1 or 88 GN2/1 All wash programmes comply with the hygiene guidelines of or 352 GN1/2 per hour the DIN 10512 standard. (max. depth 200 mm).



High capacity

User-friendly design

Eye-level control panel. Large buttons and clear symbols. Display reminders and messages. Multi-level and grip-friendly handle. Red and green indicator lamps. USB port for export of HACCP log files.



SIMpel¹¹


OR code with online access to operator training videos, servicing history, and troubleshooting guides.





Available in three editions

Granule Maxi* is available in three different editions: Compact, Flow and FreeFlow. Each edition comes with carefully selected standard accessories and can be further customised to your needs by adding one or more smart



Granule Maxi®

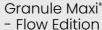
Granule Maxi® Compact Edition is a stand-alone version that works with a sliding multi-cassette.

Granule Maxi®

Art no. 20721

- Compact Edition

The standard multi-cassette offers loading of washware at two levels. Add a few accessories to load a multitude of other kitchen utensils, pots and pans of different sizes.



Art no. 20722

Granule Maxi® Flow Edition adds flexibility and makes your setup more ergonomic and safe with two cassettes, a trolley and wallmounted hooks with wall protection, on which the cassettes can be hung.

The trolley is used to change cassettes and can also be used to collect dirty washware or transport clean washware around the washroom or the kitchen.



Granule Maxi® - Freeflow Edition

Art no. 20723

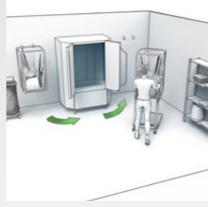
Granule Maxi* FreeFlow Edition offers maximum flexibility, flow and capacity with two trolleys and two cassettes.

The setup allows for multitasking and emptying/filling one cassette while the other is being used.

Increases speed, flow and flexibility of the whole pot wash area.



Granule Maxi*- Compact Edition



Granule Maxi® - Flow Edition



Granule Maxi® - Freeflow Edition

Wash it live

Want to see Granule Maxi* in action? Watch a video demo, or visit a Live Wash¹⁷ Book at www.granuldisk.com/livewash



Check out Maxi®

Watch our Youtube film to see how efficient and versatile the Granule Maxi® series are.



The savings calculations are based on a sample site preparing 1,500 hot meals per day and 300 operational days per year. The comparison features manual washing in sinks compared to washing in Granule Maxi. 50% ECO cycle, 30% Short, and 20% Normal. *N.B. Optional EcoExchanger will add up to 120 seconds to the cycle duration.

Accessories

Granule Maxi[®] Editions can be further customised to fit your unique needs by adding one or more smart accessories and inserts.





Follow us on YouTube to see how to load and use the different accessories.

Multi-cassette for Granule Maxi Flow/FreeFlow

Art no. 14469

For 8 GN 1/1 containers or 4 GN 2/1 or equivalent in other washware.

(Included in Granule Maxi Flow and FreeFlow Editions)





Cassette hooks with wall protection for Granule Maxi Flow

Art no. 10694

1 set contains 2 hooks. To enable wall mounting of the cassette.

(Included in Granule Maxi Flow Edition)





Cassette trolley

Art no. 22845

For operation of multi-cassette.

(Included in Granule Maxi Flow and FreeFlow Editions)





Drip tray for cassette trolley

Art no. 14565

Prevents food and water dripping onto the floor.

(Included in Granule Maxi Flow and FreeFlow Editions)





Dividers for GN Containers, sizes GN 1/9-2/3

Art no. 19313

To allow loading of GN 1/2, 1/3, 1/6, 1/9 and 2/3. Capacity: 4 x GN1/2 or 8 GN 1/4. Other option is 2 x GN 2/3 and 2 x GN 1/3 or 4 x GN 1/6 or 6 x GN 1/9.

(Included in all Granule Maxi Editions)






Pot- and saucepanholder

Art no. 10972

Capacity: 3-5 pots/saucepans with handles or ear handles to be hung onto the hooks.





Utensil holder

Art no. 10362

For ladles, whisks etc. (up to 500 mm).





Lid- and tray holder

Art no. 10950

Capacity: up to 9 pcs of GN 1/1-sized flat trays and lids.





Holder for small GN pans

Art no. 25549

Capacity: up to 6 GN1/3 or 12 GN1/6 or 18 GN1/9.





Holder for smaller bowls and pots

Art no. 10004

Capacity: up to 3-5 pots or





Insert for baking trays

Art no. 22017

Capacity: 8 x 600 x 400 mm baking trays, max. 20 mm edge.





Net basket with lid

Art no. 21477

For ladles, whisks etc. up to 500 mm in length.





Holder for storage of accessories

Art no. 10595

To store inserts and accessories not in use. Hangs at either side of the machine.





Always SIMpel™

All Granuldisk solutions are equipped with SIMpel™ - a smart QR code system with a dedicated online platform. Whether you are an end-user or a service technician, SIMpel™ gives you quick and easy access to unique material for your specific product.

The QR code is the gateway between your product and your SIMpel portal. Simply scan the code to be automatically directed to the online portal containing machine-specific documents, troubleshooting guides, error code look-up tables, and how-to videos. As a service technician you will be able to enter the password-protected technician area to log or look up documentation and maintenance history.

Granule Maxi® technical data

General	
Design	Compact Edition / Flow Edition / FreeFlow Edition
Outer dimensions (H x W x D)	2,039 mm x 1,452/1,842 mm x 1,089/1,682 mm
Loading volume	450 litres (B 540 x H 1,060 x D 680 mm)
Weight (filled / empty)	666 kg / 485 kg
Wash tank volume	165 litres
Rinse water volume	7 litres (ECO programme) 14 litres (Short / Normal programme)
	To achieve 3,600 HUE in accordance with NSF/ANSI 3
	14 litres is necessary.
Granule volume	16 litres
Wash water temperature	65 °C
Rinse water temperature	85 °C
Sound pressure level	< 70 dB (A)
Programmes & capacity	
Wash programmes with Granules	ECO: 2 min, 40 sec
	Short: 4 min, 50 sec
	Normal: 6 min, 50 sec
Wash programmes without Granules	ECO: 2 min. 40 sec
	Short: 3 min, 40 sec
	Normal: 5 min, 40 sec
Max. / normal capacity per hour	176/128 (Compact) / 176/136 (Flow) / 176/152 (FreeFlow)
(normal capacity incl. handling)	
Capacity per programme	8 GN1/1 or up to 16 GN1/2 or 4 GN2/1, up to 200 mm depth or similar in other pots.
Electrical connection	
Voltage**	3~ 400-415 V/50 or 60 Hz + PE
	3~ 230 V/50 or 60 Hz + PE
Fuses (at max output 21 kW)	40A (400V, 415V) / 63A (230V)
Fuses (at max output 29 kW)	50A (400V, 415V)
Fuses, steam heated, 0.3-2.0 bar	20A (400V) / 25A (230V)
Max output, hot fill	21 kW
Max output, cold fill	29 kW
Wash pump motor	2 x 2.2 kW
Rinse pump motor	0.37 kW
Heater wash tank*	16 kW at max output 21 kW (24 kW at max output 29 kW)
Heater rinse tank*	16 kW at max output 21 kW (24 kW at max output 29 kW)
Enclosure rating	IPX5
Water connection	
Hardness / Connection	Total hardness: 3-7 °dH, 5-12 °TH, 53-125 PPM / ¾" BSP male (DN20)
Transfer y Cormodition	Note: reversed osmosis/distilled water must not be used.
Connection A	21 kW unit: 1-6 bar, 25 I/min, 55-65 °C (Hot fill)
	29 kW unit: 1-6 bar, 25 I/min, 5-65 °C (Cold fill, optional)
Connection B	21/29 kW unit: 3-6 bar, 15 I/min, < 20 °C
	29 kW with EcoExchanger (option): 1-6 bar, 15 I/min, < 20 °C
Drain & ventilation	
Ventilation w steam reduction	300 m³/h
Ventilation w/o steam reduction	900 m³/h
Ventilation w EcoExchanger*	150 m³/h
Heat emitted to room w steam reduction (total/sensible/latent)	2.7 kW / 1.0 kW / 1.7 kW
Heat emitted to room without steam reduction (total/sensible/latent)	4.9 kW / 1.0 kW / 3.9 kW
Heat emitted to room with EcoExchanger* (total/sensible/latent)	2.0 kW / 1.0 kW / 1.1 kW
Drainage pipe	Pipe ø 32 mm
Drain	Capacity requirement 50 I/min. No drain pump, gravity drain.
	The machine must not be placed directly over a drain.
Detergent and rinse aid	Required. 230 VAC signal is available from a separate box. Max load total 0.5 A.

Voltage options

Cannot find your special requirements in the list?

Talk to your Granuldisk sales representative or your preferred Certified Granuldisk Sales Partner for more information about customisations.

Dosing equipment

Liquid detergent and rinse aid dosing dispenser with peristaltic pump and detergent dosing sensor is available as an optional factory fitted add-on.

Marine option

- + double level sensors in the wash tank
- + feet that can be bolted to the floor to prevent sliding or tipping
- + door stops to prevent doors swinging

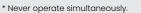
Talk to your Granuldisk sales representative or preferred Certified Granuldisk Sales Partner about the Marine Option.

Steam reduction or EcoExchanger®?

Granule Maxi® is standard fitted with steam reduction, which serves for a more pleasant working environment for staff and lowers the ventilation requirements in the pot wash area. Adds 60 seconds to Short and Normal wash cycle duration.

EcoExchanger® is an optional add-on that cleverly combines steam reduction and heat recovery in one. Improves the working environment and saves up to 33% of the energy needed for heating the rinse tank. Adds 120 seconds to wash cycle duration, depending on wash program.

Talk to your Granuldisk sales representative or your preferred Certified Granuldisk Sales Partner for more information.



** For all available voltage options, please turn to your sales representative or consult a valid pricelist.

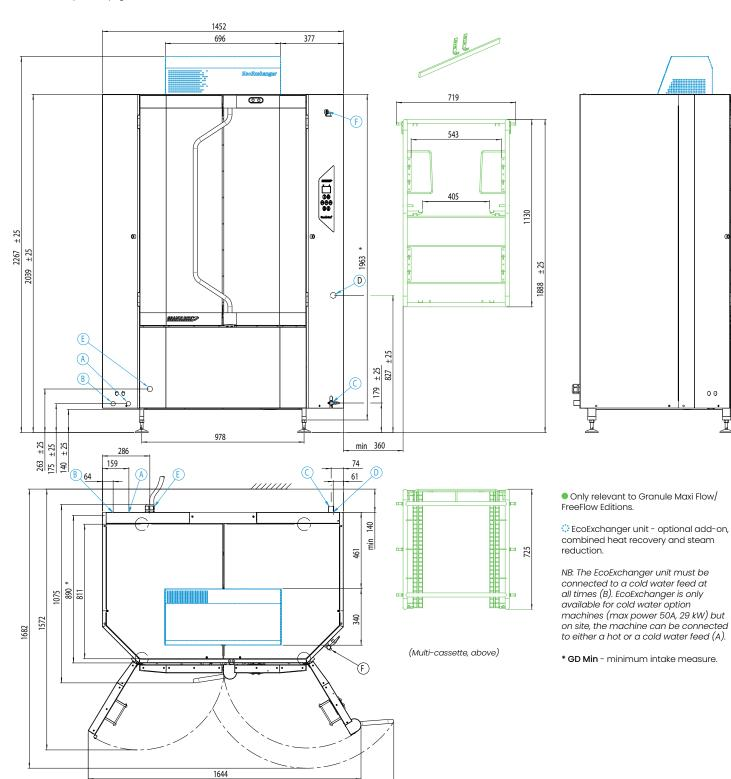
Granule Maxi® is supplied with a 2-metre-long power cable (without plug) for connection to an approved mains switch. The mains switch is not included in the



Granule Maxi® installation

(A/B) Water inlet. (C) Drain. (D) Detergent/drying agent connection. (E) Electrical connection. (F) USB port.

See previous page for details.





(mm)